Soy Consumption and Colorectal Cancer Risk in Humans: A Meta-Analysis

Lin Yan¹, Edward L. Spitznagel², and Maarten C. Bosland³

Abstract

The purpose of the present study was to determine the relationship between soy consumption and colorectal cancer risk in humans by conducting a meta-analysis of available epidemiologic studies. We systematically reviewed publications obtained through a Medline literature search and identified four cohort and seven case-control studies on soy and colorectal cancer risk that met the inclusion criteria. We extracted the risk estimate (hazard ratio, relative risk, or odds ratio) of the highest and the lowest reported categories of intake from each study and conducted this analysis using a random-effects model. Our analysis did not find that soy consumption was associated with colorectal cancer risk [combined risk estimate, 0.90; 95% confidence interval (95% CI), 0.79-1.03] nor did the separate analyses on colon cancer (combined risk estimate, 0.88; 95% CI, 0.74-1.06) and rectal cancer (combined risk estimate, 0.88; 95% CI, 0.74-1.06) and rectal cancer (combined risk estimate, 0.88; 95% CI, 0.74-1.06) and rectal cancer (combined risk estimate, 0.88; 95% CI, 0.74-1.06) and rectal cancer (combined risk estimate, 0.88; 95% CI, 0.74-1.06) and rectal cancer (combined risk estimate, 0.88; 95% CI, 0.74-1.06) and rectal cancer (combined risk estimate, 0.88; 95% CI, 0.65-0.97; P = 0.026), but not in men (combined risk estimate, 1.10; 95% CI, 0.90-1.33). Thus, consumption of soy foods may be associated with a reduction in colorectal cancer risk in women, but not in men. *Cancer Epidemiol Biomarkers Prev*; 19(1); 148–58. ©2010 AACR.

Introduction

The role of diet in the etiology of colorectal cancer, the third leading cause of death by cancer in both men and women in the United States (1), remains an area of active research. The age-standardized incidence rate of colorectal cancer in Asian countries (e.g., China) is lower than that in North America and European countries (2), and the incidence increases substantially in migrants from low-risk to high-risk areas (3, 4). These observations indicate that differences in lifestyle, including dietary practices, between the Eastern and the Western populations may play a role in colorectal cancer etiology.

Soy is a major plant source of dietary protein for humans. An early review of epidemiologic studies (most of which were case-control studies published before 2000) suggested an inverse association between high soy intake and colon cancer risk in humans (5). In recent years, studies with relatively large study populations specifically designed to assess soy consumption in association with colorectal cancer risk have been conducted, some of which showed a significant inverse association (6, 7). Furthermore, soy diets inhibit chemically induced colon tumorigenesis in animals (8, 9), and isoflavones, a group of bioactive components in soy, may play a role in this inhibitory process (10). There are hardly any clinical studies of the relation between soy and colorectal cancer (11, 12).

The purpose of the present study was to conduct metaanalyses of currently available epidemiologic studies of the association between consumption of soy and colorectal cancer risk to provide a quantitative evaluation in a standardized format that permitted a numerical analysis across studies.

Materials and Methods

We conducted a Medline search, supplemented with a hand-search of article bibliographies and non-indexed medical and professional journals reporting epidemiologic studies that provided quantitative data on soy and colorectal cancer. We used the following terms in combination for the literature search: soy (tofu, soymilk, miso, natto), isoflavones (genistein, daidzein), colorectal cancer (colon, rectum), and epidemiology (cohort, casecontrol). In addition, we conducted a broader search on diet and colorectal cancer aimed at identifying studies in which the aforementioned terms were not included in abstracts. Furthermore, we contacted investigators for unpublished results that might be useful for the

Authors' Affiliations: ¹USDA, ARS, Grand Forks Human Nutrition Research Center, Grand Forks, North Dakota; ²Department of Mathematics, Washington University, St. Louis, Missouri; and ³Department of Pathology, University of Illinois at Chicago College of Medicine, Chicago, Illinois

Note: The U.S. Department of Agriculture, Agricultural Research Service, Northern Plains Area is an equal opportunity/affirmative action employer and all agency services are available without discrimination. Mention of trade names or commercial products in this article is solely for providing specific information and does not imply recommendation or endorsement by the U.S. Department of Agriculture.

Corresponding Author: Lin Yan, USDA, ARS, Grand Forks Human Nutrition Research Center, Grand Forks, ND 58202-9034. Phone: 701-795-8499; Fax: 701-795-8230. E-mail: lin.yan@ars.usda.gov

doi: 10.1158/1055-9965.EPI-09-0856

^{©2010} American Association for Cancer Research.

analysis. The search was conducted through May 31, 2009. We systematically reviewed and examined whether the identified studies met the following criteria to be included in the analysis: a study (cohort or case-control) must have had soy consumption assessed as a food and/or isoflavone consumption assessed from food intake; it must have provided a risk estimate [hazard ratio, relative risk, or odds ratio (OR)] for colorectal, colon, or rectal cancer incidence as well as its 95% confidence interval (95% CI); and it must have provided information on adjustment for confounding factors. From the results of these studies, we extracted the risk estimate of the highest relative to the lowest intake for the analysis.

The hazard ratio and relative risk were taken to be approximations to OR, and the meta-analysis was done as if all types of ratio were odds ratios. This was justified by the fact that colorectal cancer had a relatively low incidence over the periods of time studied. We calculated the combined risk estimate using a random-effects model in which the effect measures were log OR-weighed by the method of DerSimonian and Laird (13), giving greater weight in the summary measure to studies with smaller standard error of estimate. Furthermore, this model incorporated a test of heterogeneity (Q statistic) into its calculation by which it estimates the magnitude of the heterogeneity and assigns a greater variability to the estimate of overall treatment effect to account for this heterogeneity. We used the methods of Begg and Mazumdar (14) and Egger et al. (15) to detect publication bias. Both methods test for funnel plot asymmetry, the former (14) being based on the rank correlation between the effect estimates and their sampling variances, and the latter (15) on a linear regression of a standard normal deviate on its precision. If a potential bias was detected, we further conducted a sensitivity analysis to assess the robustness of combined effect estimates and the possible influence of the bias and to have the bias corrected. We used the Stata version 9.2 statistical program (StataCorp) for the analysis. All reported P values are from two-sided statistical tests, and differences with $P \leq 0.05$ were considered significant.

Results

We identified 11 studies on soy consumption and colorectal cancer incidence that met the inclusion criteria (Table 1). Four of these studies were cohort studies (6, 7, 16, 17), and seven were case-control studies (18-24). Furthermore, we identified four studies that assessed soy intake and colorectal cancer mortality (Table 1; refs. 25-28). Food frequency questionnaire was the method of dietary assessment in all of these studies. Because different types of soy foods were evaluated in these studies and some assessed more than one type of soy food, we chose the risk estimate of a measurement in these studies that was the most representative of overall soy consumption or a soy food item that was the most commonly consumed for the analysis. These measurements were prioritized in descending order of total soy foods or soy products, tofu (bean curd) or miso soup (soy paste soup). We also identified three cohort (6, 7, 17) and three case-control studies (29-31) that assessed isoflavone intake in association with colorectal cancer incidence (Table 2). Seven studies separately presented findings for men and women (7, 17, 19, 22, 25, 26, 28), and one study separately reported results for risk of proximal and distal colon cancer (22). We included data from both men and women and from both proximal and distal colon cancer as independent populations in this analysis. Four studies were excluded from this analysis, one that assessed soy together with other legumes as one food group (32), one that evaluated soy together with vegetables and fruits as a dietary pattern (33), and two that provided no information on confounding factors (34, 35).

Our analysis of the 11 studies that assessed soy and colorectal cancer incidence (6, 7, 16-24) yielded a combined risk estimate of 0.90 (95% CI, 0.79-1.03; P = 0.134) and test of heterogeneity Q = 35.75 (P = 0.011; Fig. 1). The results of our analysis of the four studies on soy and colorectal cancer mortality (25-28) showed a combined risk estimate of 0.98 (95% CI, 0.85-1.14; P = 0.790), with Q = 14.63(P = 0.102). No publication bias was detected in either analysis by the tests of Begg and Mazumdar (14) and Egger et al. (15), respectively.

Of the 11 studies we analyzed, six separately provided data on women (6, 7, 16, 17, 19, 22) and four on men (7, 17, 19, 22). Our analysis of the six studies on women yielded a combined risk estimate of 0.79 (95% CI, 0.65-0.97; P = 0.026) with Q = 10.92 (P = 0.142; Fig. 2A), and that of the four studies on men yielded a combined risk estimate of 1.10 (95% CI, 0.90-1.33; P = 0.358) with Q = 6.51 (P = 0.260; Fig. 2B). Publication bias was detected in neither analysis.

We further separately analyzed studies that separately provided data on colon cancer and rectal cancer. Seven studies provided data on colon cancer (6, 7, 17, 20, 22-24), and our analysis of these studies yielded a combined risk estimate of 0.88 (95% CI, 0.74-1.06; P = 0.175) with Q = 20.81 (P = 0.035). Five studies provided data on rectal cancer (6, 17, 20, 22, 23), and our analysis of these studies yielded a combined risk estimate of 0.88 (95% CI, 0.67-1.14; P = 0.329) with Q = 12.32 (P = 0.055). No publication bias was detected in either analysis.

Because there were differences in study types (cohort or case-control), study populations (Asians or non-Asians), and types of soy foods assessed (soy foods or products, tofu or miso) among the studies we analyzed, we further conducted stratified analyses to determine the impact of these influences on our analysis. The results of these stratified analyses are in Table 3. Noteworthy, for the category of soy foods/products (6, 7, 17, 23) and of miso (17, 18, 20, 22-24), combined risk estimates were found of 0.79 (95% CI, 0.62-1.00; P = 0.047) and 0.89 (95% CI, 0.82-0.97; P = 0.008), respectively, whereas the combined risk estimate for tofu (16, 18-22) was not significant (0.97; 95% CI, 0.83-1.13; P = 0.689), all without publication bias being detected.

Reference	Design	Description of study	Soy food assessed	Intake comparison*	HR/RR/OR (95% Cl)	Confounding factors adjusted
Studies that as Yang et al. 2009 (6)	ssessed c Cohort	olorectal cancer inc 321 incident cases/68,412 cohort size, Chinese, China	idence Soy foods [†]	≤12.8 vs >21.0 g/d	Colorectal 0.67 (0.49-0.90) women Colon 0.76 (0.52-1.13) women Rectum 0.55 (0.34-0.90) women	Age, education, household income, physical activity, BMI, menopausal status, family history of colorectal cancer, total caloric intake, and average intakes of fruit, vegetables, red meat, nonsoy calcium, nonsoy fiber, and nonsoy folic acid
Wang et al. 2009 (16)	Cohort	301 incident cases/38,408 cohort size, female U.S. health professionals, United States	Tofu	<1 time/mo vs ≥1 time/wk	Colorectal 0.54 (0.20-1.46) women	Age, race, total energy intake, randomized treatment assignment, smoking, alcohol use, physical activity, postmenopausal status, hormone replacement therapy use, multivitamin use, BMI, family history of colorectal cancer, ovary cancer or breast cancer, and intake of fruit and vegetables, fiber, folate and saturated fat.
Akhter et al. 2008 (17)	Cohort	886 incident cases/83,063 cohort size, Japanese, Japan	Soy foods [‡]	≤35.4 vs >169.9 g/d, men ≤35.6 vs >170.3 g/d, women	Colorectal 0.89 (0.68-1.17) men 1.04 (0.76-1.42) women Colon 0.77 (0.55-1.06) men 1.11 (0.77-1.60) women Rectum 1.20 (0.74-1.95) men 0.90 (0.50-1.62) women Colorectal	Age, public health center area, history of diabetes mellitus, BMI, leisure time physical activity, cigarette smoking, alcohol drinking, and intake of vitamin D, dairy products, meats, vegetable, fruit and fish. Also adjusted for menopausal status and current use of female hormones in women.
			IVIISO	inever vs dally	Colorectal 0.88 (0.64-1.10) men 1.03 (0.75-1.43) women	
Oba et al. 2007 (7)	Cohort	213 incident cases/30,221 cohort size, Japanese, Japan	Soy products [§]	≤49.22 vs >141.09 g/d, men ≤46.29 vs >128.03 g/d, women	Colon 1.24 (0.77-2.00) men 0.56 (0.34-0.92) women	Age, height, alcohol intake, smoking status, BMI, physical exercise, coffee intake, and use of hormon- replacement therapy (women only).

150 Cancer Epidemiol Biomarkers Prev; 19(1) January 2010

Cancer Epidemiology, Biomarkers & Prevention

leference	Design	Description of study	Soy food assessed	Intake comparison*	HR/RR/OR (95% CI)	Confounding factors adjusted
Huang et al. 2004 (18)	C-C	1,352 cases/ 50,706 controls, Japanese, Japan	Bean curd Miso soup	<3 vs ≥3 times/wk <1 time/d vs ≥1 time/d	Colorectal 1.11 (0.92-1.33) Colorectal 0.89 (0.79-1.00)	Age and sex.
Le Marchand et al. 1997 (19)	C-C	1,192 cases/ 1,192 controls, multi-ethnic, United States	Tofu	0 vs ≥25 g/d	Colorectal 1.0 (0.6-1.6) men 0.9 (0.5-1.5) women	Age, family history of colorectal cancer, alcoholic drink per week, pack-years of cigarette smoking, lifetime recreational activity, Quetelet index 5 y earlier, total calorie egg and calcium intake.
Nishi et al. 1997 (20)	C-C	330 cases/ 660 controls, Japanese, Japan	Tofu Miso soup	<3 vs ≥3 times/wk <3 vs 3 times/d	Colon 0.79 (0.55-1.13) Rectum 1.02 (0.67-1.53) Colon 0.69 (0.42-1.16) Rectum	Age, sex and registered residence.
Witte et al. 1996 (21)	C-C	488 cases/ 488 controls, multi-ethnic,	Tofu or soybeans	None vs ≥1 serving/wk	0.93 (0.54-1.60) Colorectal 0.55 (0.27-1.11)	Race, BMI, physical activity, smoking, calories, saturated fat, dietary fiber, folate,
Inoue et al. 1995 (22)	C-C	United States 432 cases/ 31,782 controls, Japanese, Japan	Bean curd	≤3 vs >3 times/wk	Proximal colon 0.9 (0.5-1.6) men 1.3 (0.7-2.4) women Distal colon 1.7 (1.0-2.6) men 0.6 (0.4-1.0) women Rectum 1.2 (0.8-1.7) men 0.9 (0.6-1.5) women	β-carotene and vitamin C. Age.
			Soybean paste soup	≤3 vs >3 times/wk	Proximal colon 1.2 (0.6-2.2) men 0.8 (0.4-1.4) women Distal colon 0.7 (0.4-1.1) men 0.8 (0.5-1.3) women Rectum 0.8 (0.6-1.2) men 1.1 (0.7-1.8) women	
Hoshiyama et al. 1993 (23)	C-C	181 cases/ 653 controls, Japanese, Japan	Soybean products [∥]	≤4 vs ≥8 times/wk	Colon 0.6 (0.3-1.3) Rectum 0.4 (0.2-1.0)	Sex and age for colon cancer and selected food items, sex and age for rectal cancer.
			Miso soup	<1 cup/d vs ≥2 cups/d	Colon 1.9 (0.8-4.4) Rectum 0.8 (0.4-1.6)	

Reference	Design	Description of study	Soy food assessed	Intake comparison*	HR/RR/OR (95% CI)	Confounding factors adjusted
Kono et al. 1993 (24)	C-C	187 cases/ 1,557 controls, Japanese, Japan	Soy paste soup	<1 vs ≥2 bowls/d	Colon 0.87 (0.55-1.37)	Smoking, alcohol use, rank and BMI.
Studies that a	assessed	colorectal cancer n	nortality			
lso and Kubota 2007 (25)	Cohort	648 incident cases/104,742 cohort size, Japanese, Japan	Tofu	<3 vs ≥5 times/wk	Colon 1.12 (0.78-1.62) men 0.87 (0.60-1.26) women Rectum 1.21 (0.81-1.83) men 1.00 (0.60-1.68) women	Age and area of study.
			Miso	1 bowl/d vs	Colon	
				≥2 bowls/d	0.81 (0.56-1.17) men 0.82 (0.57-1.18) women Rectum 0.81 (0.54-1.23) men 0.93 (0.52-1.66) women	
Khan et al. 2004 (26)	Cohort	3,158 cohort size [¶] Japanese, Japan	Soybean curd	≤several times/ mo vs ≥several times/wk	Colorectal 1.5 (0.2-11.2) men 0.9 (0.1-6.9) women	Age and smoking status for men; age, health status health education, health screening and smoking status for women.
Hirayama 1990 (27)	Cohort	265,118 cohort size [¶] , Japanese, Japan	Soybean paste soup	Nondaily vs daily	Colon 1.13 (0.97-1.32) Rectum 1.04 (0.89-1.21)	Age and sex.
Ho et al. 2006 (28)	C-C	870 cases/ 10,178 controls, Chinese, Hong Kong	Soy products [∥]	<1 time/mo vs ≥4 times/wk	Colorectal 0.66 (0.40-1.08) men 0.47 (0.28-0.81) women	Age, educational attainment, leisure exercise, job type, alcohol consumption, smoking habits and consumption frequency of fruits, dairy products and Chinese tea.

[§]Tofu, miso, soybeans, natto, soymilk, okara, dried tofu, fried tofu, deep-fried tofu, and fried tofu with minced vegetables/seaweed. ^{II}Not specified.

[¶]Incident cases not reported.

The results of the analysis of the six studies on isoflavones (6, 7, 17, 29-31) showed a combined risk estimate of 0.76 (95% CI, 0.51-1.13; P = 0.173) with Q = 146.06 (P = 0.001) and P = 0.711 and P = 0.034 for publication bias by the methods of Begg and Mazumder (14) and Egger et al. (15), respectively. A sensitivity analysis excluding the Ravasco et al. study (31), which caused asymmetry of the funnel plot, yielded a combined risk estimate of 0.84

(95% CI, 0.72-0.98; P = 0.025) with Q = 11.61 (P = 0.071; Fig. 3) and P = 0.133 and P = 0.116 for publication bias by the Begg and Mazumder (14) and Egger et al. tests (15), respectively. We further carried out stratified analyses on the basis of study sites, because three of these studies were conducted in Asia (6, 7, 17) and the other three in Western countries with non-Asians (29-31). The results of these analyses, presented in Table 3, were suggestive of a

152 Cancer Epidemiol Biomarkers Prev; 19(1) January 2010

Cancer Epidemiology, Biomarkers & Prevention

reduced risk in the non-Asian populations, but not in the studies of Asian populations.

Discussion

In the present study, we analyzed 11 epidemiologic studies (6, 7, 16-24) that assessed the association of soy

consumption with colorectal cancer incidence in humans. In two of these studies soy intake was found to be associated with a significant reduction in colorectal cancer risk in women (6, 7), whereas in the other nine studies no such association was observed in either women or men. Our combined analysis of these 11 studies showed that consumption of soy foods is not associated with the

Reference	Design	Description of study	Isoflavones assessed	Intake comparison*	HR/RR/OR (95% CI)	Confounding factors adjusted
Yang et al. 2009 (6)	Cohort	321 incident cases/ 68,412 cohort size, Chinese, China	lsoflavones [†]	≤15.1 vs >48.9 mg/d	0.76 (0.56-1.01) women	Age, education, household income, physical activity, BMI, menopausal status, family history of colorectal cancer, total caloric intake, and average intakes of fruit, vegetables, red meat, nonso calcium, nonsoy fiber and nonsoy folic acid.
Akhter et al. 2008 (17)	Cohort	886 incident cases/ 83,063 cohort size, Japanese, Japan	Genistein [†]	≤9.1 vs >50.4 mg/d, men	0.89 (0.67-1.17) men	Age, public health center area, history of diabetes mellitus, BMI, leisure time
				≤9.1 vs >49.7 mg/d, women	1.07 (0.78-1.47) women	physical activity, cigarette smoking, alcohol drinking, and intake of vitamin D, dairy products, meats, vegetable, fruit and fish. Also adjusted for menopausa status and current use of female hormones in women.
Oba et al. 2007 (7)	Cohort	213 incident cases/ 30,221 cohort size, Japanese, Japan	Isoflavones [†]	22.45 vs 59.58 mg/d, men	1.47 (0.90-2.40) men	smoking status, BMI, physical exercise, coffee
				21.65 vs 54.59 mg/d, women	0.73 (0.44-1.18) women	intake, and the use of hormone replacement therapy (women only).
Cotterchio et al. 2006 (29)	C-C	1,095 cases/ 1,890 controls, Canadian, Canada	Isoflavones [‡]	0 vs >1.097 mg/d	0.71 (0.58-0.86)	Age, sex, and total energy intake.
Rossi et al. 2006 (30)	C-C	1,953 cases/ 4,154 controls, Italian, Italy	lsoflavones [‡]	≤14.4 vs >33.9 μg/d	0.76 (0.63-0.91)	Age, sex, study center, family history of colorectal cancer, education, alcohol consumption, BMI, occupational physical activity and energy intake.
Ravasco et al. 2005 (31)	C-C	70 cases/ 70 controls, Portuguese, Portugal	Isoflavones [‡]	≤5 vs ≥20 mg/d	0.30 (0.26-0.34)	Age, BMI, colorectal cancer in parents/sibling, smoking status, regular vigorous exercise, and co-morbidities

[‡]Derived from food intake (types of foods not specified).

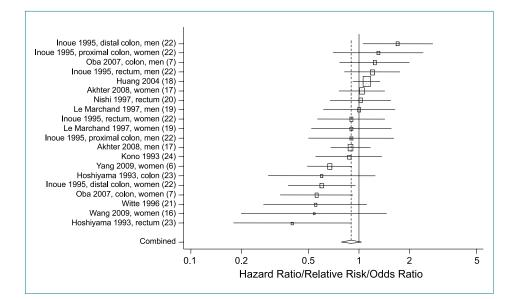


Figure 1. Consumption of soy foods in association with colorectal cancer risk. Each study specific point estimate is plotted as a square box. The size of the box is proportional to the precision of the estimate, and its 95% CI is denoted by a horizontal line through the box. The vertical dashed line and the lower vertex of the diamond indicate the combined risk estimate of the analysis, and the left and right vertices of the diamond represent its 95% confidence limits. Results of the analysis using the random-effects model (13) yielded a combined risk estimate of 0.90 (95% CI, 0.79-1.03; P = 0.134).

risk of colorectal cancer or colon or rectal cancer separately, and the results from our analysis of the four studies on soy and colorectal cancer mortality (25-28) support this finding.

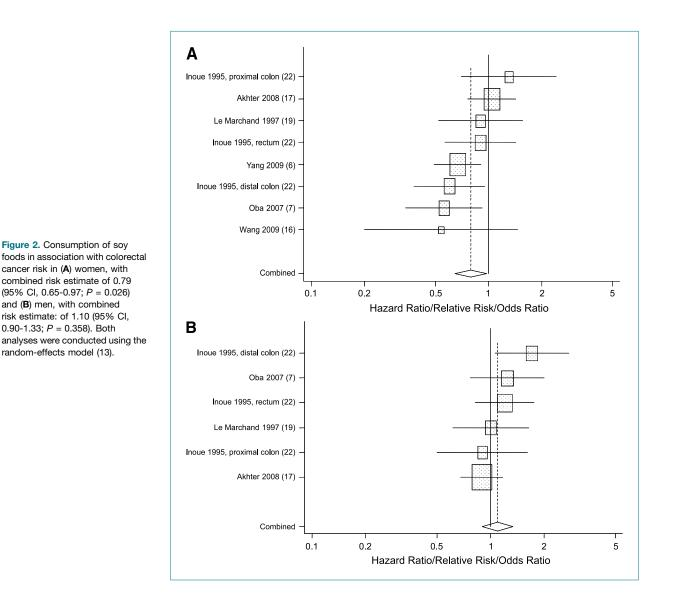
In separate analyses of studies that provided data on the basis of gender, we found that soy consumption was associated with an approximately 21% reduction in colorectal cancer risk in women. This finding may be related to the structural and metabolic similarities of soy isoflavones to mammalian estrogens because of the following observations by others. Epidemiologic (36) and clinical studies (37) have shown a significant reduction in colorectal cancer risk in postmenopausal women who used hormone replacement therapies. In human samples, estrogen receptor gene expression was diminished or absent in colorectal tumors, and introduction of an exogenous estrogen receptor gene in cultured colon carcinoma cells resulted in marked growth suppression (38). Dietary supplementation with isoflavones increased estrogen receptor-\(\beta\) expression but reduced estrogen receptor- α expression in colon of female rats (39), and feeding soy protein to ovariectomized rats in combination with estrone treatment resulted in a greater inhibition of azoxymethane-induced colon tumorigenesis than soy protein alone (40).

We did not find that soy consumption was associated with colorectal cancer risk in men. There is strong evidence from laboratory studies that dietary supplementation with soy protein (8), soy flakes or soy flour (9), fermented miso (41), or soybean curd refuse (42) inhibits experimentally induced colon tumorigenesis in male rats, and soy isoflavones seem to play a role in this inhibition (10). The possible mechanisms include a decrease in colon fatty acid synthesis (43), a reduction in polyamine production (44), an induction of somatostatin (45), and an increase in fecal fat excretion (46). However, human clinical studies are very limited. Although one smallscale intervention study showed that isoflavone-containing soy protein reduces crypt cell proliferation in colon mucosa biopsies from both male and female subjects with a history of colon polyps or colon cancer (11), another study did not show such a protective effect in men and women (12). Obviously, more clinical trials are warranted to investigate the role of soy intervention in colorectal cancer prevention in both genders.

Our analysis of six studies on isoflavones (6, 7, 17, 29-31) showed that isoflavone consumption was associated with an approximately 16% reduction in colorectal cancer risk. This significant risk reduction was largely attributable to three studies conducted in Western countries (29-31), which was also reflected in the results of the stratified analysis. However, in a recently completed study in the United Kingdom neither serum isoflavones (OR, 1.01; 95% CI, 0.94-1.08) nor urinary isoflavones (OR, 1.03; 95% CI, 0.95-1.11) were associated with colorectal cancer risk (47). Of the six studies we analyzed, Rossi et al. (30) and Cotterchio et al. (29) assessed isoflavone intakes at low µg/d to low mg/d levels and reported a significant reduction in colorectal cancer risk. In contrast, all three studies conducted in Asian countries (6, 7, 17) reported intakes at levels in the range of several mg/d to >50 mg/d, and none of those showed a significant risk reduction. Furthermore, all of the studies conducted in Western countries (29-31) were case-control studies with relatively small study populations, and none of them were designed to study soy. Thus, large-scale investigations specifically designed to study soy are warranted to understand the possible protective role of soy isoflavones in colorectal cancer development in Western populations.

We conducted stratified analyses of the 11 studies on soy and colorectal cancer risk to determine the impact of differences in study types, study populations, and types of soy foods assessed on our analysis. Results from the analyses of studies by study types (cohort versus case-control) and by study populations (Asians versus non-Asians) were very similar to that from our analysis of the 11 studies. Of the 11 studies analyzed, 4 provided data on soy foods or soy products (6, 7, 17, 23), 6 on tofu (16, 18-22), and 6 on miso (17, 18, 20, 22-24). Results from the stratified analyses showed that soy foods/products and miso intakes were associated with a significant reduction in colorectal cancer risk, whereas tofu consumption was not associated with colorectal cancer risk. Both tofu and miso are the most commonly consumed soy foods in Asian countries, and many epidemiologic studies have used tofu (16, 25) or miso (27) as a marker of soy consumption. Of the four studies that reported intake of soy foods or soy products (6, 7, 17, 23), three included tofu (6, 7, 17) in the category of soy foods or soy products. Thus, caution should be taken in interpreting these results.

The present study provides a quantitative analysis of available epidemiologic studies on soy consumption and colorectal cancer risk in humans. We conducted stratified analyses, examined publication bias and had it corrected if detected, and used the random-effects model (13), which estimates the magnitude of the heterogeneity and assigns a greater variability to the combined risk estimate to account for the heterogeneity if detected. Like all meta-analyses, however, our analysis may have limitations. First, most of the studies, particularly the early case-control studies, were not designed solely to evaluate the association between soy consumption and colorectal cancer risk, and there were wide variations in dietary assessments among the studies. For example, of the 11 studies, only five reported the use



www.aacrjournals.org

Cancer Epidemiol Biomarkers Prev; 19(1) January 2010 155

	Combined risk estimate (95% CI)	Р	Test of heterogeneity Q	Ρ	Publication bias	References
All studies ($n = 11$)	0.90 (0.79-1.03)	0.134	35.75	0.011	Not detected	(6, 7, 16-24)
Study types						
Cohort ($n = 4$)	0.83 (0.66-1.05)	0.116	9.96	0.076	Not detected	(6, 7, 16, 17)
Case-control ($n = 7$)	0.95 (0.82-1.09)	0.438	20.79	0.107	Not detected	(18-24)
Study populations						
Asians $(n = 8)$	0.91 (0.79-1.05)	0.191	33.16	0.070	Not detected	(6, 7, 17, 18, 20, 22-24)
Non-Asians ($n = 3$)	0.81 (0.60-1.11)	0.189	2.64	0.450	Not detected	(16, 19, 21)
Soy types						
Soy foods/products $(n = 4)$	0.79 (0.62-1.00)	0.047	13.16	0.041	Not detected	(6, 7, 17, 23)
Tofu (<i>n</i> = 6)	0.97 (0.83-1.13)	0.689	18.69	0.096	Not detected	(16, 18-22)
Miso $(n = 6)$	0.89 (0.82-0.97)	0.008	8.042	0.841	Not detected	(17, 18, 20, 22-24)
Study sites (isoflavone studies	S)					
Asian $(n = 3)$	0.93 (0.76-1.15)	0.493	6.89	0.142	Not detected	(6, 7, 17)
Western $(n = 3)$	0.54 (0.29-1.04)	0.064	86.14	0.001	Not detected	(29-31)

Table 3. Results of stratified analysis on the basis of study types, study populations and types of soy foods assessed

of a validated questionnaire (6, 7, 16, 17, 19) whereas the other studies did not provide such information. Most of the studies assessed frequency of intake, but only a few evaluated intake quantity, and the measurement units varied across the studies. Second, the studies varied in the number of potential confounding factors for which they had adjusted. Some cohort studies published in recent years provided detailed information of adjustment for confounders (6, 16, 17), whereas some early case-control studies adjusted for fewer such factors (18, 22). Third, the use of food frequency questionnaires in case-control studies, in which recall bias is an inherent problem, may have affected the result of the analysis.

In summary, our analysis of currently available epidemiologic studies suggests that consumption of soy foods is associated with a reduction in colorectal cancer risk in women, but not in men. Considering that colorectal cancer is the third leading cause of death by cancer in both men and women in the United States (1), further investigations with strong dietary assessment tools and appropriate adjustment for confounding factors are warranted to evaluate the potentially protective role of dietary soy and isoflavones in colorectal cancer etiology.

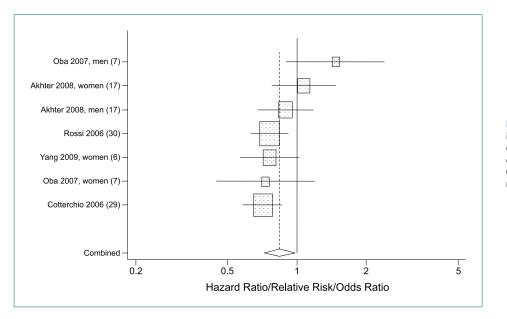


Figure 3. Isoflavone consumption in association with colorectal cancer risk. The combined risk estimate was 0.84 (95% CI, 0.72-0.98; P = 0.025) by the random-effects model (13).

156 Cancer Epidemiol Biomarkers Prev; 19(1) January 2010

Cancer Epidemiology, Biomarkers & Prevention

Disclosure of Potential Conflicts of Interest

None of the authors had any conflicts of interest to report.

Acknowledgments

We gratefully acknowledge Dr. Lu Wang, Harvard University, for kindly providing us the unpublished data to this analysis and the assistance of Mr. Jay Dahlgran, Grand Forks Human Nutrition Re-

References

- 1. Jemal A, Siegel R, Ward E, Hao Y, Xu J, Thun MJ. Cancer Statistics, 2009. CA Cancer J Clin 2009;59:225–49.
- International Agency for Research on Cancer, WHO and International Association of Cancer Registries. Cancer Incidence in Five Continents Vol. VII. Lyon: IARC Scientific Publications; 2005.
- Dunn JE. Cancer epidemiology in populations of the United States with emphasis on Hawaii and California and Japan. Cancer Res 1975;35:3240–5.
- Flood DM, Weiss NS, Cook LS, Emerson JC, Schwartz SM, Potter JD. Colorectal cancer incidence in Asian migrants to the United States and their descendants. Cancer Causes Control 2000;11: 403–11.
- Spector D, Anthony M, Alexander D, Arab L. Soy consumption and colorectal cancer. Nutr Cancer 2003;47:1–12.
- Yang G, Shu XO, Li H, et al. Prospective cohort study of soy food intake and colorectal cancer risk in women. Am J Clin Nutr 2009; 89:577–83.
- Oba S, Nagata C, Shimizu N, et al. Soy product consumption and the risk of colon cancer: a prospective study in Takayama, Japan. Nutr Cancer 2007;57:151–7.
- Hakkak R, Korourian S, Ronis MJ, Johnston JM, Badger TM. Soy protein isolate consumption protects against azoxymethane-induced colon tumors in male rats. Cancer Lett 2001;166:27–32.
- Thiagarajan DG, Bennink MR, Bourquin LD, Kavas FA. Prevention of precancerous colonic lesions in rats by soy flakes, soy flour, genistein, and calcium. Am J Clin Nutr 1998;68:1394–9S.
- Raju J, Bielecki A, Caldwell D, et al. Soy isoflavones modulate azoxymethane-induced rat colon carcinogenesis exposed pre- and postnatally and inhibit growth of DLD-1 human colon adenocarcinoma cells by increasing the expression of estrogen receptor-beta. J Nutr 2009;139:474–81.
- Bennink MR. Dietary soy reduces colon carcinogenesis in human and rats. Adv Exp Med Biol 2001;492:11–7.
- Adams KF, Lampe PD, Newton KM, et al. Soy protein containing isoflavones does not decrease colorectal epithelial cell proliferation in a randomized controlled trial. Am J Clin Nutr 2005;82:620–6.
- DerSimonian R, Laird N. Meta-analysis in clinical trials. Control Clin Trials 1986;7:177–88.
- Begg CB, Mazumdar M. Operating characteristics of a rank correlation test for publication bias. Biometrics 1994;50:1088–101.
- Egger M, Davey Smith G, Schneider M, Minder C. Bias in meta-analysis detected by a simple, graphical test. BMJ 1997;315:629–34.
- Wang L, Lee IM, Zhang SM, Blumberg JB, Buring JE, Sesso HD. Dietary intake of selected flavonols, flavones, and flavonoid-rich foods and risk of cancer in middle-aged and older women. Am J Clin Nutr 2009;89:905–12.
- Akhter M, Inoue M, Kurahashi N, Iwasaki M, Sasazuki S, Tsugane S. Dietary soy and isoflavone intake and risk of colorectal cancer in the Japan public health center-based prospective study. Cancer Epidemiol Biomarkers Prev 2008;17:2128–35.
- 18. Huang XE, Hirose K, Wakai K, et al. Comparison of lifestyle risk fac-

search Center, in preparing tables presented in the manuscript.

Grant Support

USDA ARS research project 5450-51000-036-00D.

The costs of publication of this article were defrayed in part by the payment of page charges. This article must therefore be hereby marked *advertisement* in accordance with 18 U.S.C. Section 1734 solely to indicate this fact.

Received 8/24/09; revised 11/4/09; accepted 11/9/09; published online 1/7/10.

tors by family history for gastric, breast, lung and colorectal cancer. Asian Pac J Cancer Prev 2004;5:419–27.

- Le Marchand L, Hankin JH, Wilkens LR, Kolonel LN, Englyst HN, Lyu LC. Dietary fiber and colorectal cancer risk. Epidemiology 1997;8: 658–65.
- Nishi M, Yoshida K, Hirata K, Miyake H. Eating habits and colorectal cancer. Oncol Rep 1997;4:995–8.
- Witte JS, Longnecker MP, Bird CL, Lee ER, Frankl HD, Haile RW. Relation of vegetable, fruit, and grain consumption to colorectal adenomatous polyps. Am J Epidemiol 1996;144:1015–25.
- Inoue M, Tajima K, Hirose K, et al. Subsite-specific risk factors for colorectal cancer: a hospital-based case-control study in Japan. Cancer Causes Control 1995;6:14–22.
- Hoshiyama Y, Sekine T, Sasaba T. A case-control study of colorectal cancer and its relation to diet, cigarettes, and alcohol consumption in Saitama Prefecture, Japan. Tohoku J Exp Med 1993;171:153–65.
- Kono S, Imanishi K, Shinchi K, Yanai F. Relationship of diet to small and large adenomas of the sigmoid colon. Jpn J Cancer Res 1993; 84:13–9.
- Iso H, Kubota Y. Nutrition and disease in the Japan Collaborative Cohort study for evaluation of cancer (JACC). Asian Pac J Clin Nutr 2007;8:35–80.
- 26. Khan MM, Goto R, Kobayashi K, et al. Dietary habits and cancer mortality among middle aged and older Japanese living in Hokkaido, Japan by cancer site and sex. Asian Pac J Cancer Prev 2004;5: 58–65.
- Hirayama T. Contribution of a long-term prospective cohort study to the issue of nutrition and cancer with special reference to the role of alcohol drinking. Prog Clin Biol Res 1990;346:179–87.
- Ho SY, Schooling M, Hui LL, McGhee SM, Mak KH, Lam TH. Soy consumption and mortality in Hong Kong: proxy-reported case-control study of all older adult deaths in 1998. Prev Med 2006;43:20–6.
- Cotterchio M, Boucher BA, Manno M, Gallinger S, Okey A, Harper P. Dietary phytoestrogen intake is associated with reduced colorectal cancer risk. J Nutr 2006;136:3046–53.
- Rossi M, Negri E, Talamini R, et al. Flavonoids and colorectal cancer in Italy. Cancer Epidemiol Biomarkers Prev 2006;15:1555–8.
- Ravasco P, Monteiro-Grillo I, Marques Vidal P, Camilo ME. Nutritional risks and colorectal cancer in a Portuguese population. Nutr Hosp 2005;20:165–72.
- Seow A, Quah SR, Nyam D, Straughan PT, Chua T, Aw TC. Food groups and the risk of colorectal carcinoma in an Asian population. Cancer 2002;95:2390–6.
- Butler LM, Wang R, Koh WP, Yu MC. Prospective study of dietary patterns and colorectal cancer among Singapore Chinese. Br J Cancer 2008;99:1511–6.
- Hu JF, Liu YY, Yu YK, Zhao TZ, Liu SD, Wang QQ. Diet and cancer of the colon and rectum: a case-control study in China. Int J Epidemiol 1991;20:362–7.
- Watanabe Y, Tada M, Kawamoto K, et al. A case-control study of cancer of the rectum and colon. Jpn J Gastroenterol 1984;81:185–93.

- Grodstein F, Newcomb PA, Stampfer MJ. Postmenopausal hormone therapy and the risk of colorectal cancer: a review and meta-analysis. Am J Med 1999;106:574–82.
- Rossouw JE, Anderson GL, Prentice RL, et al. Risks and benefits of estrogen plus progestin in healthy postmenopausal women: principal results From the Women's Health Initiative randomized controlled trial. JAMA 2002;288:321–33.
- Issa JP, Ottaviano YL, Celano P, Hamilton SR, Davidson NE, Baylin SB. Methylation of the oestrogen receptor CpG island links ageing and neoplasia in human colon. Nat Genet 1994;7:536–40.
- **39.** Kramer F, Johnson IT, Doleman JF, Lund EK. A comparison of the effects of soya isoflavonoids and fish oil on cell proliferation, apoptosis and the expression of oestrogen receptors α and β in the mammary gland and colon of the rat. Br J Nutr 2009;102: 29–36.
- 40. Guo JY, Li X, Browning JD, Jr., et al. Dietary soy isoflavones and estrone protect ovariectomized ERalphaKO and wild-type mice from carcinogen-induced colon cancer. J Nutr 2004;134:179–82.
- Ohuchi Y, Myojin Y, Shimamoto F, Kashimoto N, Kamiya K, Watanabe H. Decrease in size of azoxymethane induced colon carcinoma in F344 rats by 180-day fermented miso. Oncol Rep 2005;14: 1559–64.

- Azuma N, Suda H, Iwasaki H, Kanamoto R, Iwami K. Soybean curd refuse alleviates experimental tumorigenesis in rat colon. Biosci Biotechnol Biochem 1999;63:2256–8.
- 43. Xiao R, Su Y, Simmen RC, Simmen FA. Dietary soy protein inhibits DNA damage and cell survival of colon epithelial cells through attenuated expression of fatty acid synthase. Am J Physiol Gastrointest Liver Physiol 2008;294:G868–76.
- Wang W, Higuchi CM. Dietary soy protein is associated with reduced intestinal mucosal polyamine concentration in male wistar rats. J Nutr 2000;130:1815–20.
- **45.** Xiao R, Badger TM, Simmen FA. Dietary exposure to soy or whey proteins alters colonic global gene expression profiles during rat colon tumorigenesis. Mol Cancer 2005;4:1.
- 46. Vis EH, Geerse GJ, Klaassens ES, van Boekel MA, Alink GM. Possible mechanisms behind the differential effects of soy protein and casein feedings on colon cancer biomarkers in the rat. Nutr Cancer 2005;51:37–44.
- 47. Ward H, Chapelais G, Kuhnle GG, Luben R, Khaw KT, Bingham S. Lack of prospective associations between plasma and urinary phytoestrogens and risk of prostate or colorectal cancer in the European Prospective into Cancer-Norfolk study. Cancer Epidemiol Biomarkers Prev 2008;17:2891–4.



Cancer Epidemiology, Biomarkers & Prevention

Soy Consumption and Colorectal Cancer Risk in Humans: A Meta-Analysis

Lin Yan, Edward L. Spitznagel and Maarten C. Bosland

Cancer Epidemiol Biomarkers Prev 2010;19:148-158.

Updated version Access the most recent version of this article at: http://cebp.aacrjournals.org/content/19/1/148

Cited articles	This article cites 46 articles, 12 of which you can access for free at: http://cebp.aacrjournals.org/content/19/1/148.full#ref-list-1
Citing articles	This article has been cited by 1 HighWire-hosted articles. Access the articles at: http://cebp.aacrjournals.org/content/19/1/148.full#related-urls

_ 1		
	E-mail alerts	Sign up to receive free email-alerts related to this article or journal.
	Reprints and Subscriptions	To order reprints of this article or to subscribe to the journal, contact the AACR Publications Department at pubs@aacr.org.
	Permissions	To request permission to re-use all or part of this article, use this link http://cebp.aacrjournals.org/content/19/1/148. Click on "Request Permissions" which will take you to the Copyright Clearance Center's (CCC) Rightslink site.